
FINANCIAL STATEMENTS

DECEMBER 31, 2020





Prepared by:
Justin Zollinger, CFO
Michael Lee, Controller
Weina Qiu, Accounts Payable
Jeremy Deppe, Warehouse Coordinator
Bryon Peterson, Warehouse Tech

TABLE OF CONTENTS

Independent Auditor's Report	3
Management's Discussion and Analysis	5
Financial Statements	15
Balance Sheet	16
Statement of Revenues, Expenses, and Changes in Net Position	17
Statement of Cash Flows	18
Notes to the Financial Statements	19
Note 1 – Summary of Significant Accounting Policies	19
Note 2 – Stewardship, Compliance, and Accountability	22
Note 3 – Investments	23
Note 4 – Receivables from Member Entities	25
Note 5 – Retirement Plan	26
Note 6 – Capital Assets	27
Note 7 – Long-Term Debt	28
Note 8 – Ground Lease Agreement	29
Note 9 – Construction Commitments	30
Note 10 – Risk Management	30
Note 11 – Subsequent Events	30
Single Audit Section	31
Schedule of Expenditures of Federal Awards	32
Notes to The Schedule of Expenditures of Federal Awards	33
Auditor Reports for Single Audit	34
Schedule of Findings and Questioned Costs	37
State Compliance Section	39
Auditor's Report on State Compliance	



CERTIFIED PUBLIC ACCOUNTANTS

Gary K. Keddington, CPA Phyl R. Warnock, CPA Marcus K. Arbuckle, CPA Steven M. Rowley, CPA

INDEPENDENT AUDITOR'S REPORT

To the Board of Directors Central Valley Water Reclamation Facility Salt Lake City Utah

Report on the Financial Statements

We have audited the accompanying financial statements of Central Valley Water Reclamation Facility (the Facility), as of and for the year ended December 31, 2020, and the related notes to the financial statements, which collectively comprise the Facility's basic financial statements as listed in the table of contents.

Management's Responsibility for the Financial Statements

Management is responsible for the preparation and fair presentation of these financial statements in accordance with accounting principles generally accepted in the United States of America; this includes the design, implementation, and maintenance of internal control relevant to the preparation and fair presentation of financial statements that are free from material misstatement, whether due to fraud or error.

Auditor's Responsibility

Our responsibility is to express opinions on these financial statements based on our audit. We conducted our audit in accordance with auditing standards generally accepted in the United States of America and the standards applicable to financial audits contained in *Government Auditing Standards*, issued by the Comptroller General of the United States. Those standards require that we plan and perform the audit to obtain reasonable assurance about whether the financial statements are free from material misstatement.

An audit involves performing procedures to obtain audit evidence about the amounts and disclosures in the financial statements. The procedures selected depend on the auditor's judgment, including the assessment of the risks of material misstatement of the financial statements, whether due to fraud or error. In making those risk assessments, the auditor considers internal control relevant to the entity's preparation and fair presentation of the financial statements in order to design audit procedures that are appropriate in the circumstances, but not for the purpose of expressing an opinion on the effectiveness of the entity's internal control. Accordingly, we express no such opinion. An audit also includes evaluating the appropriateness of accounting policies used and the reasonableness of significant accounting estimates made by management, as well as evaluating the overall presentation of the financial statements.

We believe that the audit evidence we have obtained is sufficient and appropriate to provide a basis for our audit opinions.

Opinions

In our opinion, the financial statements referred to above present fairly, in all material respects, the financial position of Central Valley Water Reclamation Facility, as of December 31, 2020, and the change in financial position, and cash flows thereof for the year then ended in accordance with accounting principles generally accepted in the United States of America.

Other Matters

Required Supplementary Information

Accounting principles generally accepted in the United States of America require that the management's discussion and analysis as listed in the table of contents be presented to supplement the basic financial statements. Such information, although not a part of the basic financial statements, is required by the Governmental Accounting Standards Board, who considers it to be an essential part of financial reporting for placing the basic financial statements in an appropriate operational, economic, or historical context. We have applied certain limited procedures to the required supplementary information in accordance with auditing standards generally accepted in the United States of America, which consisted of inquiries of management about the methods of preparing the information and comparing the information for consistency with management's responses to our inquiries, the basic financial statements, and other knowledge we obtained during our audit of the basic financial statements. We do not express an opinion or provide any assurance on the information because the limited procedures do not provide us with sufficient evidence to express an opinion or provide any assurance.

Other Information

Our audit was conducted for the purpose of forming opinions on the financial statements that collectively comprise the Facility's basic financial statements. The schedule of expenditures of federal awards is presented for purposes of additional analysis as required by Title 2 U.S. Code of Federal Regulations Part 200, Uniform Administrative Requirements, Cost Principles, and Audit Requirements for Federal Awards, and is not a required part of the basic financial statements.

The schedule of expenditures of federal awards is the responsibility of management and was derived from and relates directly to the underlying accounting and other records used to prepare the basic financial statements. Such information has been subjected to the auditing procedures applied in the audit of the basic financial statements and certain additional procedures, including comparing and reconciling such information directly to the underlying accounting and other records used to prepare the basic financial statements or to the basic financial statements themselves, and other additional procedures in accordance with auditing standards generally accepted in the United States of America. In our opinion, the schedule of expenditures of federal awards is fairly stated in all material respects in relation to the basic financial statements as a whole.

Other Reporting Required by Government Auditing Standards

In accordance with *Government Auditing Standards*, we have also issued our report dated March 12, 2021, on our consideration of the Central Valley Water Reclamation Facility's internal control over financial reporting and on our tests of its compliance with certain provisions of laws, regulations, contracts, and grant agreements and other matters. The purpose of that report is to describe the scope of our testing of internal control over financial reporting and compliance and the results of that testing, and not to provide an opinion on internal control over financial reporting or on compliance. That report is an integral part of an audit performed in accordance with *Government Auditing Standards* in considering the Facility's internal control over financial reporting and compliance.

Keddington & Christensen, LLC

Keddington & Christensen, LLC Salt Lake City, Utah March 12, 2021

History and Background:

The Central Valley Water Reclamation Facility (the "Facility") is headquartered in South Salt Lake City, Utah, along the I-15 corridor. The Facility was organized as an Interlocal Agreement on October 17, 1978. An Interlocal Agreement ("Agreement") by two cities and five special districts (the "Member Entity" or "Member") in accordance with the laws of the State of Utah. The Agreement has been amended eight times, with restatement in 2018 as well.

The Facility began operations in 1986 with a rated capacity of 62.5 million gallons per day (MGD) and was upgraded in 1994 to a rated capacity of 75 MGD. Subsequent plant enhancements have occurred in 1999, 2005, and 2010 to improve solids handling, secondary clarification, and disinfection processes, but did not increase overall plant capacity. Initially, Federal funds were furnished by the Environmental Protection Agency (the "EPA") to finance 42% of construction costs. The Member Entities provided the remaining 58% of costs in proportion to their ownership interests. Subsequent expansions were financed by Member Entity contributions.

The Facility currently serves a population of approximately 600,000, representing approximately 51% of Salt Lake County (U.S Census population estimate of Salt Lake County as of 2019 was 1,160,437). The Facility is comprised of the following Member Entities: Cottonwood Improvement District, Granger-Hunter Improvement District, Kearns Improvement District, Murray City, Mt. Olympus Improvement District, South Salt Lake City, and Taylorsville-Bennion Improvement District.

The Facility is directed by the General Manager, who reports to the Board of Trustees ("Board"). Each facility Member Entity appoints one elected representative to the Board, and each Member representative has one vote.

This section of the Facility's annual financial report presents management's analysis of the Facility's financial performance during the year ended December 31, 2020. We encourage readers to consider the information presented here in conjunction with the financial statements and accompanying notes to enhance their understanding of the Facility's financial activities.

New Treatment Process and Facility Upgrades:

The Facility is in the process of upgrading the plant's secondary treatment process in response to the State of Utah Division of Water Quality's (DWQ) implementation of a Technology Based Phosphorus Effluent Limitation (TBPEL) Rule. The TBPEL Rule went into effect January 1, 2015 and will add a total phosphorus limit of 1.0 mg/L to the Facility's effluent discharge permit. The original Facility was not designed to remove this nutrient. A permit variance was granted by DWQ through 2024 to allow the Facility to design and construct the treatment processes necessary to comply with the TBPEL Rule. The necessary plant process upgrades are scheduled to be constructed and operational in mid-2024 and in compliance with the phosphorus limit by January 1, 2025.

To help select the new process, the Facility's leadership established a technical advisory committee composed of internationally recognized experts in nutrient removal. This group reviewed various treatment processes, conducted multiple site visits, workshops with plant staff and the Facility's consulting engineer, and the group arrived at a tentative process recommendation. The recommended process is a biological nutrient removal (BNR) process like the Westside (also known as Westbank) process employed at the Westside Regional Plant in Kelowna, BC Canada.

The Facility then pilot tested the recommended process for 7 months to ensure this new treatment process would provide the required performance using actual Facility wastewater. The process provided better phosphorus removal performance than anticipated and was selected for implementation.

The Facility's consulting engineers conducted preliminary design of the process upgrades in 2017 and then in 2018 began detailed design. Detailed design was generally completed by the end of 2019 and then submitted to the DWQ for review and issuance of a construction permit. Although the full design will not be completed until 2020, certain aspects of the design, including two additional secondary clarifiers and primary sludge fermenters were expedited, and construction was able to commence on these elements in 2018. Construction of the main BNR facilities was started in the spring of 2020.

Much of the existing facility equipment is now over 30 years old. An Asset Management Program (AMP) was developed in 2015 to address repair or replacement of plant and collection system components which are not related to the new phosphorus removal project. Repair or replacement priorities are set by assessment of the criticality of each asset and its risk of failure. The Facility has implemented a new computerized maintenance management software (CMMS) package that will assist in the tracking of assets and their replacement/rehabilitation needs. The software will also be used to help develop of short- and long-term capital budgets for the program which are updated on an annual basis.

Financial Highlights:

- The Facility invested significant resources in CIP during 2020, with \$49,715,031 going into plant upgrades.
- The Facility's net position increased by \$14,651,081 due primarily to revenue received for future capital and bond payments.
- Member Entities authorized the Facility to retain non-Member Entity generated revenue to help build cash reserves. The target cash reserve level is 90 days. The Facility should be at the target amount by the end 2021.
- The 2019A bond construction funds were used during the year, with \$18,000,000 remaining at year end, and approximately \$20,181,000 was used for Facility upgrades. The Facility also closed on a Division of Water Quality State Revolving Fund Loan for \$65,100,000, of which \$10,000,000 was issued. The Division does not issue all loan proceeds upfront; the funds are made available as the project proceeds.
- Construction projects under contract went from \$3,134,818 in 2019 to \$179,278,674 in 2020, which means a majority of the Facility's construction project costs are fixed barring any unforeseen circumstances. Several more projects will be bid in 2021.

Overview of Financial Report:

The management's discussion and analysis are intended to serve as an introduction to Central Valley Water Reclamation Facility's financial statements. The Facility's financial statements are comprised of two components: 1) financial statements, and 2) notes to the financial statements. This report also contains other supplementary information in addition to the financial statements themselves.

Management's Discussion and Analysis (MD&A) serves as an introduction to the financial statements and supplementary information. The MD&A represents management's analysis of the Facility's financial condition and performance.

The financial statements report information about the Facility using full accrual accounting methods as utilized by similar business activities in the private sector. They include a balance sheet; a statement of revenues, expenses and changes in net position; a statement of cash flows; and notes to the financial statements. The balance sheet presents the financial position of the Facility on a full accrual basis. While the balance sheet provides information about the nature and amount of resources and obligations at year end, the statement of revenues, expenses and changes in net position presents the results of business activities over the course of the year and information as to how the Facility's net position changed during the year. The statement of cash flows presents changes in cash and cash equivalents, resulting from operating, capital and related financing, and investing activities. In other words, it provides information regarding where the cash came from and how it was used, and the change in the cash balance during the reporting period.

The notes to the financial statements provide required disclosures and other information that are essential to the full understanding of material data provided in the financial statements. The notes present information about the Facility's accounting policies, significant account balances, obligations, commitments, contingencies and subsequent events, if any.

Financial Analysis:

To begin our analysis, a summary of the Facility's balance sheet is presented in the schedule below. This section will discuss and analyze significant differences between the years ended December 31, 2020 and 2019.

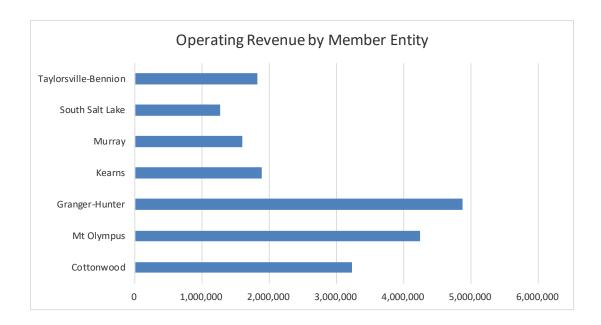
	2020	2019
Current and other assets	\$ 41,363,199	\$ 54,942,142
Capital assets	175,627,816	133,248,478
Total assets	216,991,015	188,190,620
Current and other liabilities	14,614,045	7,569,466
Long-term liabilities	79,762,387	72,657,652
Total liabilities	94,376,432	80,227,118
NIst investment in socital coasts	100 500 162	101 766 007
Net investment in capital assets	108,509,163	101,766,087
Restricted for debt service	7,544,778	3,032,733
Unrestricted	6,560,642	3,164,682
Total net position	122,614,583	107,963,502
Total liabilities and net position	\$ 216,991,015	\$ 188,190,620

The balance sheet includes all the Facility's assets and liabilities, and net position which is categorized as either net investment in capital assets, restricted, or unrestricted. Net position may serve as a useful indicator of a government's financial position. As can be seen from the schedule above, assets exceeded liabilities by \$122,614,583 as of December 31, 2020. The largest portion of the Facility's net position, \$108,509,163 reflects its net investment in capital assets (e.g., land, CIP, facility, facility equipment, interceptor lines, vehicles and equipment, and golf course). The Facility uses these capital assets in its daily operations; they are not available for future spending. The Facility will be increasing the net investment in capital assets over the next 5 years as it goes through treatment process upgrades.

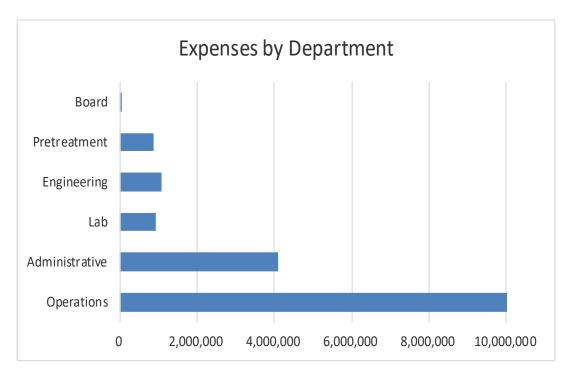
While the balance sheet shows the change in financial position, the summary of the Facility's statements of revenues, expenses, and changes in net position provides information regarding the nature and source of these changes as seen in the following schedule. During 2020, net position increased by \$14,651,081, primarily driven by member contributions for debt service and capital payments.

	2020	2019
Operating revenues	\$ 19,936,823	\$ 18,776,614
Non-operating revenues	676,954	910,561
Total revenues	20,613,777	19,687,175
Depreciation expense	7,331,781	6,219,036
Other operating expense	19,256,592	17,552,395
Non-operating expense	3,140,019	2,156,922
Total expenses	29,728,392	25,928,353
(Loss) before member contributions	(9,114,615)	(6,241,178)
Member contributions	23,765,696	20,025,440
Change in net position	14,651,081	13,784,262
Net position - beginning of year	107,963,502	94,179,240
Net position - end of year	\$ 122,614,583	\$ 107,963,502

Operating Revenue by Member Entity:



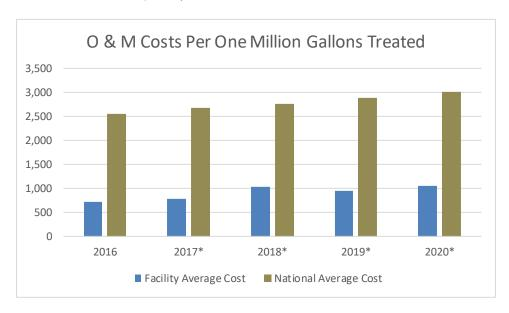
Expense Chart:



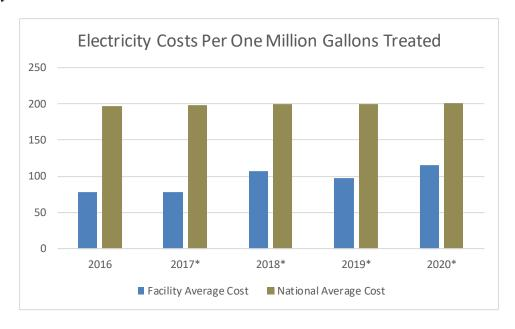
The Administrative Department includes General Manager, Human Resources, Finance and Warehouse, and Information Technology. The Operations Department includes: Superintendent, Maintenance, Electrical, Building and Grounds, Bio-solids, and Energy Management.

Costs Per One-Million Gallons Treated:

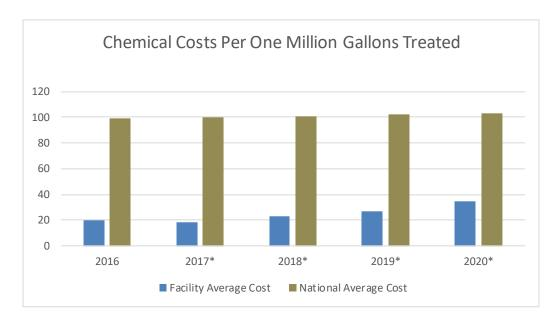
Total Operation & Maintenance (O&M) Costs



Electricity Costs



Chemical Costs



The charts above compare the Facility's cost to treat one million gallons of wastewater to the national averages in total, by electricity use, and chemicals use. The information for these charts came from the National Association of Clean Water Agencies (NACWA), Financial Survey/ Executive Highlights/ July 2018. The 2017*-2020* projected numbers used the stated escalation rate in this Financial Survey.

Capital Assets and Debt Administration:

Capital Assets

The Facility's net capital assets as of December 31, 2020, amounted to \$175,627,816 (net of accumulated depreciation). This investment in capital assets includes land, CIP, facility, facility equipment, interceptor lines, vehicles and equipment, and golf course. The Facility's net increase in capital assets was \$42,379,338. Increases in net capital assets will be a common occurrence in the future with the facility's planned upgrades.

Major capital asset events during fiscal year 2020 included the following:

- Nutrient removal process construction & design \$10,881,907
- 3 water pump & cooling station construction \$9,297,512
- Headworks screening & grit system \$6,975,898
- Blower building construction \$6,726,789
- Cogeneration system and biogas treatment system replacement \$3,176,154
- Digester lids replacement \$2,840,517
- South Salt Lake forced main \$1,415,990
- Thickening building design \$1,138,697
- Sidestream phosphorus design \$915,308
- Sidestream nitrogen design \$897,618

Capital Assets Net of Accumulated Depreciation

	2020	 2019
Land	\$ 10,147,897	\$ 10,147,897
Construction in progress	64,376,384	54,255,778
Facility	50,576,842	40,707,923
Facility equipment	28,647,605	7,268,354
Interceptor lines	17,557,329	16,295,492
Vehicles and equipment	4,141,306	4,187,158
Golf course	180,453	385,876
Total capital assets (net of acc. depreciation)	\$ 175,627,816	\$ 133,248,478
Facility Facility equipment Interceptor lines Vehicles and equipment Golf course	\$ 50,576,842 28,647,605 17,557,329 4,141,306 180,453	\$ 40,707,92 7,268,33 16,295,44 4,187,13 385,8

Capital Costs Per One-Million Gallons Treated

Capital Depreciation Costs Chart

Capital De	preciation costs	Chart
		Facility Cost Per
	Average Daily	One Million
Years	Flow	Gallons Treated
2020	49.93	\$402
2019	50.93	335
2018	48.59	389
2017	52.22	278
2016	50.10	310

 $Information \ taken \ from \ NACWA \ Financial \ Survey/ \ Executive \\ Highlights/\ July \ 2018$

^{*}Projected from NACWA Single-Family Residential Service Charge Index

Parts of the Facility's site were once used by the Vitro Chemical Company to refine uranium from 1951 through 1968. The Utah Division of Waste Management and Radiation Control and the Department of Energy remediated the site in the 1980's. All cleanup and groundwater monitoring activities were discontinued in 2007 after approval by the U.S. Nuclear Regulatory Commission. The site is currently monitored by the U.S. Department of Energy under a long-term management plan to monitor institutional controls for the residual radioactive material that remain in subsurface soil at the site.

Prior to the upcoming construction activities, the Facility did additional soil testing at proposed construction locations and no other areas were found to be contaminated with uranium mill tailings. During 2020 construction, the Facility ran into uranium mill tailings in the Blower Building Construction Site. The State of Utah Division of Waste Management and Radiation Control was contacted. The tailings were sampled and tested by an engineering firm and labeled low level risk, which means no additional precautions must be performed to dispose of the material.

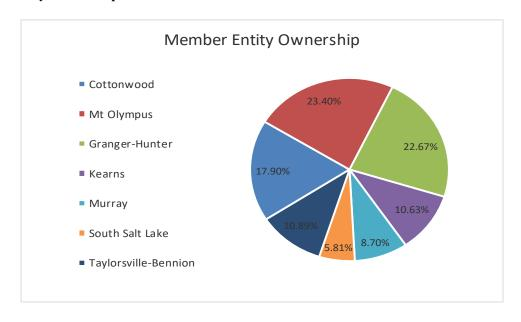
Additional information on the Facility's capital assets can be found in Note 6.

Long-term Debt:

At the end of the current fiscal year, the Facility had total debt net of premium of \$72,350,000. The debt represents bonds secured solely by sewer revenue and Member Entity pledges. The Facility's debt increased by \$7,515,000 during the current fiscal year. The Facility issued a Division of Water Quality State Revolving Fund loan of \$65 million in June 2020. The Facility will go out to the market in 2021 for an amount in excess of \$200 million. This is to secure the remaining capital funding needs for the large process upgrades that will be complete by the end of 2024. There will be smaller rehabilitation projects ongoing over the next 20 years, these smaller projects will be funded by pay-go capital Member Entity contributions.

Additional information on the Facility's long-term debt can be found in Note 7.

Member Entity Ownership:



The table below shows the change in Member Entity ownership in 2020.

Member Entity	Beginning	Ending
Cottonwood	17.67%	17.90%
Mt Olympus	23.68%	23.40%
Granger-Hunter	22.53%	22.67%
Kearns	10.50%	10.63%
Murray	8.68%	8.70%
South Salt Lake	5.70%	5.81%
Taylorsville-Bennion	11.24%	10.89%

Final Comments:

This financial report is designed to provide taxpayers, customers, and creditors with a general overview of the Facility's finances and to demonstrate the Facility's accountability for the money it receives. If you have questions regarding this report or need additional financial information, contact Justin Zollinger of the Central Valley Water Reclamation Facility, 800 West Central Valley Road, Salt Lake City, Utah 84119 or by phone (801) 973-9100 ext. 161.



Central Valley Water Reclamation Facility Balance Sheet December 31, 2020

Assets	
Current assets:	Φ 2.400.01.4
Cash and cash equivalents	\$ 2,499,814
Accounts receivable:	4.770.651
Members	4,778,651
Other	92,249
Due from other government - Kearns	1,942,500
Inventory	321,313
Prepaid items	26,164
Total current assets	9,660,691
Noncurrent assets:	
Restricted cash	31,702,508
Capital assets	
Land	10,147,897
Construction in progress	64,376,384
Facility	171,808,212
Facility equipment	57,285,749
Interceptor lines	28,843,821
Vehicles & equipment	10,099,155
Golf course	5,601,756
Accumulated depreciation	(172,535,158)
Total noncurrent assets	207,330,324
Total assets	216,991,015
Liabilities	
Current liabilities:	
Accounts payable	8,340,623
Accrued liabilities	503,856
Retainage	
_	1,640,095
Compensated absences	1,640,095 537,224
Compensated absences Interest payable	1,640,095 537,224 997,247
Compensated absences	1,640,095 537,224
Compensated absences Interest payable Bonds payable Total current liabilities	1,640,095 537,224 997,247 2,595,000
Compensated absences Interest payable Bonds payable Total current liabilities Noncurrent liabilities:	1,640,095 537,224 997,247 2,595,000 14,614,045
Compensated absences Interest payable Bonds payable Total current liabilities Noncurrent liabilities: Compensated absences	1,640,095 537,224 997,247 2,595,000 14,614,045
Compensated absences Interest payable Bonds payable Total current liabilities Noncurrent liabilities:	1,640,095 537,224 997,247 2,595,000 14,614,045 702,325 79,060,062
Compensated absences Interest payable Bonds payable Total current liabilities Noncurrent liabilities: Compensated absences Bonds payable, net Total noncurrent liabilities	1,640,095 537,224 997,247 2,595,000 14,614,045 702,325 79,060,062 79,762,387
Compensated absences Interest payable Bonds payable Total current liabilities Noncurrent liabilities: Compensated absences Bonds payable, net Total noncurrent liabilities Total liabilities	1,640,095 537,224 997,247 2,595,000 14,614,045 702,325 79,060,062
Compensated absences Interest payable Bonds payable Total current liabilities Noncurrent liabilities: Compensated absences Bonds payable, net Total noncurrent liabilities Total liabilities	1,640,095 537,224 997,247 2,595,000 14,614,045 702,325 79,060,062 79,762,387 94,376,432
Compensated absences Interest payable Bonds payable Total current liabilities Noncurrent liabilities: Compensated absences Bonds payable, net Total noncurrent liabilities Total liabilities Net Position Net investment in capital assets	1,640,095 537,224 997,247 2,595,000 14,614,045 702,325 79,060,062 79,762,387 94,376,432
Compensated absences Interest payable Bonds payable Total current liabilities Noncurrent liabilities: Compensated absences Bonds payable, net Total noncurrent liabilities Total liabilities Net Position Net investment in capital assets Restricted for debt service	1,640,095 537,224 997,247 2,595,000 14,614,045 702,325 79,060,062 79,762,387 94,376,432 108,509,163 7,544,778
Compensated absences Interest payable Bonds payable Total current liabilities Noncurrent liabilities: Compensated absences Bonds payable, net Total noncurrent liabilities Total liabilities Net Position Net investment in capital assets Restricted for debt service Unrestricted	1,640,095 537,224 997,247 2,595,000 14,614,045 702,325 79,060,062 79,762,387 94,376,432 108,509,163 7,544,778 6,560,642
Compensated absences Interest payable Bonds payable Total current liabilities Noncurrent liabilities: Compensated absences Bonds payable, net Total noncurrent liabilities Total liabilities Net Position Net investment in capital assets Restricted for debt service	1,640,095 537,224 997,247 2,595,000 14,614,045 702,325 79,060,062 79,762,387 94,376,432 108,509,163 7,544,778

See accompanying notes to the financial statements

Central Valley Water Reclamation Facility Statement of Revenues, Expenses, and Changes in Net Position For the Year Ended December 31, 2020

Operating Revenue	
Member entity charges	\$ 18,905,115
Septage	488,149
Compost	276,763
Rent	112,290
Miscellaneous	154,506
Total operating revenues	19,936,823
Operating Expenses	
Operations	12,205,000
Administrative	4,105,193
Lab	929,890
Engineering	1,082,839
Pretreatment	884,056
Board	49,614
Depreciation	7,331,781
Total operating expenses	26,588,373
Operating income (loss)	(6,651,550)
Non-Operating Revenues (Expenses)	
Interest income	534,618
Interest expense	(3,140,019)
Sale of capital assets	142,336
Total non-operating revenues, net	(2,463,065)
Income (loss) before member contributions	(9,114,615)
Member contributions	23,765,696
Change in net position	14,651,081
Net position, beginning of year	107,963,502
Net position, end of year	\$ 122,614,583

Central Valley Water Reclamation Facility Statement of Cash Flows For the Year Ended December 31, 2020

Cash flows from operating activities	
Receipts from members and customers	\$ 19,426,349
Payments to suppliers	(173,313)
Payments to employees	 (11,929,074)
Net cash provided (used) by operating activities	 7,323,962
Cash flows from capital and related financing activities	
Capital contributions from members	18,385,457
Member entity contributions received for debt service	5,807,739
Prinicpal paid on capital debt	(2,485,000)
Interest and fiscal charges paid on capital debt	(3,656,882)
Proceeds from issuance of debt	10,000,000
Proceeds from sale of capital assets	146,248
Purchases of capital assets	 (49,715,030)
Net cash provided by financing activities	 (21,517,468)
Cash flows from investing activities	
Interest income	534,618
Net and amounted the investigation at their	524 (19
Net cash provided by investing activities	 534,618
Net (decrease) increase in cash and cash equivalents	 (13,658,888)
Cash and cash equivalents, beginning of year	 47,861,210
Cash and cash equivalents, end of year	\$ 34,202,322
Reconciliation of operating income (loss) to net cash	
provided by operating activities	
Operating income (loss)	\$ (6,651,550)
Adjustments to reconcile operating income (loss) to	
net cash provided (used) by operating activities:	
Depreciation	7,331,781
Changes in operating assets and liabilities:	
(Increase) decrease in:	
Receivables	(510,474)
Inventory	(4,436)
Prepaid expenses	7,465
Increase (decrease) in:	
Accounts payable	6,853,580
Accrued liabilities	116,352
Compensated absences	 181,244
Net cash provided (used) by operating activities	\$ 7,323,962

Note 1 – Summary of Significant Accounting Policies

The accounting policies of Central Valley Water Reclamation Facility (the Facility) conform to generally accepted accounting principles as applicable to governmental units and are in accordance with established State of Utah legal restrictions as promulgated in the Fiscal Procedures Act. The following is a summary of the more significant policies.

Reporting Entity

The Facility's financial statements are prepared on a basis consistent with Internal Service Fund Reporting. Internal service funds are used to account for goods or services provided by a central service department or agency to other departments or agencies of the governmental unit, or to other governments, generally on a cost recovery basis. Accordingly, revenue and other financial resources of these funds should recover expenses, including depreciation and amortization. The Board of Directors has adopted a policy not to recover depreciation and amortization from the members who own the Facility.

In determining the reporting entity, the Facility applied the criteria of Statement No. 14 as amended by Statement No. 61 of the Government Accounting Standards Board (GASB). The underlying concept of Statement No. 14 as amended is that the financial reporting entity consists of the primary government, organizations for which the primary government is financially accountable and other organizations for which the nature and significance of their relationship with the primary government are such that exclusion would cause the reporting entity's financial statements to be misleading or incomplete. The criteria used for determining financial accountability is whether the Facility's Board appoints a voting majority of the potential component units' (PCU) Board, whether the Board of the primary government can impose their will on the PCU and whether the PCU imposes a financial benefit or burden on the primary government. Central Valley Water Reclamation Facility applied these criteria and concludes there are no potential component units that should be included in the reporting entity, nor is Central Valley Water Reclamation Facility a component unit of any other entity.

Basis of Accounting

The Facility is an enterprise fund and uses the accrual basis of accounting. An enterprise fund is used to account for operations that are financed and operated in a manner similar to private business enterprises, where the intent of the governing body is that the costs of providing services to the general public on a continuing basis are financed or recovered primarily through user charges. Revenues are recognized when earned, and expenses are recognized when incurred.

Enterprise funds distinguish *operating* revenues and expenses from *non-operating* items. Operating revenues and expenses generally result from providing services and producing and delivering goods in connection with an enterprise fund's principal ongoing operations. The principal operating revenues of the Facility are sewer service charges. Operating expenses include the cost of services, administrative expenses, and depreciation on capital assets. All revenues and expenses not meeting these definitions are reported as non-operating revenues and expenses.

Organization

The Facility was organized on October 17, 1978, pursuant to the Interlocal Co-operation Act of the State of Utah by five special purpose government entities and two cities. The Facility began operations during 1986 and its purpose is to plan, construct, and operate a regional sewage treatment facility for the benefit of the seven members.

The construction of the treatment facility plant has been funded by equity contributions from the seven members in proportion to their ownership interests, by grants from the Environmental Protection Agency of the Federal Government, and taxable sewer revenue bonds from the Utah State Division of Water Quality.

Part of the Facility's site footprint was previously used to produce uranium by the Vitro Chemical Company from 1951 to 1968. Clean-up of the site was by the Utah Division of Waste Management and Radiation Control and the Department of Energy who funded the effort. The Facility also contributed.

On January 1st, 2017, the Member Entities moved to a single ownership percentage. These percentages are updated annually and are below:

	Beginning Net Position		Ending Net I	Position	
Member Entity	Owners hip		Owners]	hip	
Cottonwood	\$	19,077,151	17.67%	\$ 21,948,010	17.90%
Mt Olympus		25,565,756	23.68%	28,691,811	23.40%
Granger-Hunter		24,324,177	22.53%	27,796,728	22.67%
Kearns		11,336,168	10.50%	13,033,930	10.63%
Murray		9,371,232	8.68%	10,667,469	8.70%
South Salt Lake		6,153,920	5.70%	7,123,907	5.81%
Taylorsville-Bennion		12,135,098	11.24%	13,352,728	10.89%
Net Position	\$	107,963,502	100.00%	\$ 122,614,583	100.00%

Cash and Cash Equivalents

Cash & cash equivalents are generally considered to be cash on hand, demand deposits, and short-term investments with original maturities of three months or less from the purchase date. The distribution of the Member Entity cash ownership is as follows:

Member Entity	Amount
Cottonwood	\$447,467
Mt Olympus	584,956
Granger-Hunter	566,708
Kearns	265,730
Murray	217,484
South Salt Lake	145,239
Taylorsville-Bennion	272,230

Inventory

Parts which are critical to plant operations, and parts requiring long lead times are being currently stocked by the Facility. Inventories of materials and supplies consisting principally of materials used in the repair of the Facility are valued at cost and accounted for on the first in, first out method. Certain payments to vendors reflect costs applicable to future accounting periods and are recorded as prepaid items.

Capital Assets

Capital assets are assets that 1) are used in operation of the facility and 2) have an initial useful life more than one year. Capital is not the costs of normal maintenance and repairs that do not add capacity to the asset or materially extend the assets useful life. The asset categories are below:

Land – Site preparation and site improvements (other than buildings) that ready land for use. The costs associated with improvements to land are added to the cost of the land. All acquisitions of land are capitalized. Land is an inexhaustible asset and does not depreciate over time.

Facility – A structure that is permanently attached to the land, has a roof, is partially or completely enclosed by walls, and is not intended to be transportable or moveable. This class also includes all building improvements. This class of assets has a purchase cost or cost of construction of \$30,000 or greater.

Facility equipment – Long-lived capital assets that are normally stationary in nature. These assets are often discrete portions of building that have a substantially shorter life than the building itself. Examples of this class of assets are HVAC systems, clarifier mechanisms, clarifier drives, elevators, UV disinfection system, dewatering equipment, tank covers, large pumps, and other major process equipment. This class of assets has a purchase cost or construction cost of \$30,000 or greater.

Interceptor lines – Long-lived capital assets that are stationary in nature. These assets are composed of wastewater lines that connect to Member Entity's collection systems to bring wastewater to the Facility for treatment. This class of assets has a purchase cost or construction cost of \$30,000 or greater.

Vehicles and equipment – Items in this class are vehicles, information technology, and similar moveable items. This class of assets has a purchase cost of \$5,000 or greater.

Golf course – Items in this class are assets required to operate a golf course.

Construction in progress – Costs incurred to construct or develop a tangible or intangible capital asset before it is ready to be placed into service (at which time the asset would be reclassified into the appropriate major class).

Facility buildings, facility equipment, vehicles and equipment, and golf course assets are depreciated using the straight-line method over the following estimated useful lives:

Capital Descriptions	Life in Years
Facility	20 to 40
Facility equipment	10 to 30
Interceptor lines	20 to 40
Vehicles and equipment	5 to 10
Golf course	20 to 40

Compensated Absences

Unpaid vacation amounts are accumulated throughout the year, not to exceed 296 hours at year end. Vacation and sick pay amounts are charged as wages when used. Terminated employees are not paid for unused sick leave. Qualified retiring employees are paid up to 1,080 hours of accumulated sick leave hours. An employee qualifies for retirement if he or she is 59 ½ or if they have worked for the Facility for more than 25 years.

Revenues

Revenues are received from the Member Entities based on the inflow allocation formula for operations and maintenance and the applicable percentage for capital expenditures.

Net position flow assumptions

Sometimes the Facility will fund outlays for a particular purpose from both restricted (e.g., restricted bond or grant proceeds) and unrestricted resources. In order to calculate the amounts to report as restricted – net position and unrestricted – net position in the enterprise fund financial statements, a flow assumption must be made about the order in which the resources are considered to be applied. It is the Facility's policy to consider restricted – net position to have been depleted before unrestricted – net position is applied.

Note 2 – Stewardship, Compliance, and Accountability

Budgetary Information

The Facility prepares an annual budget on the modified cash basis of accounting, which is filed with the State of Utah. The Facility starts the annual budget preparation in July at the Department level. The Departments prepare their budget requests and submit them to the General Manager for review. Budget review meetings are held in August.

The tentative budget is presented to the Board in the September board meeting. After Board requested changes are made, the final budget is approved in the October board meeting. Additional budget meetings are scheduled as needed.

The Member Entities are provided monthly financial reports, comparing the annual budget to year-to-date expenses, as wells as financial results.

Note 3 – Investments

Investments

The State of Utah Money Management Council has the responsibility to advise the State Treasurer about investment policies, promote measures and rules that will assist in strengthening the banking and credit structure of the state, and review the rules adopted under the authority of the State of Utah Money Management Act that relate to the deposit and investment of public funds.

The Facility follows the requirements of the Utah Money Management Act (Utah Code, Title 51, Chapter 7) in handling its depository and investment transactions. The Act requires the depositing of Facility funds in a qualified depository. The Act defines a qualified depository as any financial institution whose deposits are insured by an agency of the Federal Government and which has been certified by the State Commissioner of Financial Institutions as meeting the requirements of the Act and adhering to the rules of the Utah Money Management Council.

The Money Management Act defines the types of securities authorized as appropriate investments for the Facility's funds and the conditions for making investment transactions. Investment transactions may be conducted only through qualified depositories, certified dealers, or directly with issuers of the investment securities.

Statutes authorize the Facility to invest in negotiable or non-negotiable deposits of qualified depositories and permitted negotiable depositories; repurchase and reverse repurchase agreements; commercial paper that is classified as "first-tier" by two nationally recognized statistical rating organizations; bankers' acceptances' obligations of the United States Treasury including bills, notes, and bonds; obligations, other than mortgage derivative products, issued by U.S. government sponsored enterprises (U.S. Agencies) such as the Federal Home Loan Bank System, Federal Home Loan Mortgage Corporation (Freddie Mac), and Federal National Mortgage Association (Fannie Mae); bonds, notes, and other evidence of indebtedness of political subdivisions of the State; fixed rate corporate obligations and variable rate securities rated "A" or higher, or the equivalent of "A" or higher, by two nationally recognized statistical rating organizations; shares or certificates in a money market mutual fund as defined in the Money Management Act; and the Utah State Public Treasurers' Investment Fund.

The Utah State Treasurer's Office operates the Public Treasurer's Investment Fund (PTIF). The PTIF is available for investment of funds administered by any Utah public treasurer and is not registered with the SEC as an investment company. The PTIF is authorized and regulated by the Money Management Act (Utah Code, Title 51, Chapter 7). The Act established the Money Management Council which oversees the activities of the State Treasurer and the PTIF and details the types of authorized investments.

Deposits in the PTIF are not insured or otherwise guaranteed by the State of Utah, and participants share proportionally in any realized gains or losses on investments.

The PTIF operates and reports to participants on an amortized cost basis. The income, gains, and losses of the PTIF, net of administration fees, are allocated based upon the participant's average daily balance. The fair value of the PTIF investment pool is approximately equal to the value of the pool shares.

Fair Value of Investments

The Facility measures and records its investments using fair value measurement guidelines established by generally accepted accounting principles. These guidelines recognize a three-tiered fair value hierarchy, as follows:

- Level 1: Quoted prices for identical investments in active markets;
- Level 2: Observable inputs other than quoted market prices; and
- Level 3: Unobservable inputs.

The following are the Facility's cash and cash equivalents as of December 31, 2020:

	Investment Maturities in Years				ars		
	Level 2						
	A	Amortized		Less			
Investment Type	Cost Basis		Cost Basis			Than 1	1 - 5
Public Treasurer's Investment Fund	\$	3,210,504	\$	3,210,504			

Debt securities classified in Level 1 are valued using prices quoted in active markets for those securities. Debt securities classified in Level 2 are valued using the following approach:

• Utah Public Treasurer's Investment Fund: application of the December 31, 2020 fair value factor of 1.00383596, as calculated by the Utah State Treasurer, to the Facility's average daily balance in the fund is \$3,222,819.

Custodial Credit Risk

Custodial credit risk is the risk that, in the event of a bank failure, the Facility's deposits may not be returned to it. This also applies to investments. The Facility does not have a formal policy for custodial credit risk. As of December 31, 2020, \$1,107,907 of the Facility's bank balances were uninsured and uncollateralized.

Interest Rate Risk

Interest rate risk is the risk that changes in interest rates will adversely affect the fair value of an investment. The Facility's policy for managing its exposure to fair value loss arising from increasing interest rates is to comply with the State's Money Management Act. Section 51-7-11 of the Act requires that the remaining term to maturity of investments may not exceed the period of availability of the funds to be invested. Except for funds of institutions of higher education acquired by gifts, grants, or the corpus of funds functioning as endowments, the Act further limits the remaining term to maturity on all investments in commercial paper, bankers' acceptances, fixed rate negotiable deposits, and fixed rate corporate obligations to 270-365 days or less. In addition, variable rate negotiable deposits and variable rate securities may not have a remaining term to final maturity exceeding two years.

Credit Risk

Credit risk is the risk that an issuer or other counterparty to an investment will not fulfill its obligations. The Facility's policy for reducing its exposure to credit risk is to comply with the State's Money Management Act as previously discussed. As of December 31, 2020, the Facility's investments in the Utah Public Treasurer's Investment Fund were unrated.

Concentration of Credit Risk

Concentration of credit risk is the risk of loss attributed to the magnitude of a government's investment in a single issuer. The Facility's policy for reducing the risk of loss is to comply with the Rules of the Money Management Council. Rule 17 of the Money Management Council limits investments in a single issuer of commercial paper and corporate obligations to 5%-10% depending upon total dollar amount held in the portfolio. The deposits and cash and cash equivalents are included on the balance sheet.

Note 4 – Receivables from Member Entities

The receivables from the Member Entities at December 31, 2020 are comprised of the following:

	Receivables			
Entity	Balance			
Cottonwood	\$	468,435		
Mt Olympus		1,655,089		
Granger-Hunter		710,485		
Kearns		332,827		
Murray		233,968		
South Salt Lake		639,509		
Taylorsville-Bennion		738,338		
Total	\$	4,778,651		

Note 5 – Retirement Plan

Central Valley Water Reclamation Facility sponsors two defined contribution retirement plans. The 401(a) plan is employer funded, and the 457(b) is employee funded. Calendar year 2018 was the first year the 457(b)-retirement plan was available to employees. Eligible employees consist of all permanent full-time employees. The Facility's total contribution for the 401(a)-retirement plan is 25% of the employee's annual salary. An employee may contribute to the 457(b) up to \$19,500 if under 50 years old and contribute an addition \$6,500 if over 50 years of age. Contributions to the retirement plans are in the table below:

Retirement Plan	2020	2019	2018
401(a) Plan			
Employer contributions	\$1,873,459	\$1,774,753	\$1,630,298
Employee contributions	-	-	-
457(b) Plan			
Employer contributions	-	-	-
Employee contributions	408,902	337,061	392,938

Note 6 – Capital Assets

Capital assets for the year ended December 31, 2020 were as follows:

	Beg	inning	I	ncreases	D	ecreases	,	Trans fers	Ending
Capital assets, not depreciated: Land Construction in progress),147,897 1,255,778	\$	- 48,872,944	\$	-	\$	(38,752,338)	\$ 10,147,897 64,376,384
Total capital assets, not depreciated	64	1,403,675		48,872,944				(38,752,338)	74,524,281
Capital assets, depreciated: Facility Facility equipment Interceptor lines Vehicles and equipment	34 26	1,906,494 4,744,860 5,920,158 9,520,188		- 135,898 - 706,189		(4,005,082) (300,000) - (344,106)		13,906,800 22,704,991 1,923,663 216,884	171,808,212 57,285,749 28,843,821 10,099,155
Golf course Total capital assets, depreciated		3,693,456		842,087		(4,649,188)		38,752,338	5,601,756 273,638,693
Less: accumulated depreciation: Facility Facility equipment Interceptor lines Vehicles and equipment Golf course	(27 (10 (5	1,198,571) 7,476,506) 0,624,666) 5,333,030) 5,215,880)		(4,037,881) (1,461,638) (661,826) (965,013) (205,423)		4,005,082 300,000 - 340,194 -		- - - -	(121,231,370) (28,638,144) (11,286,492) (5,957,849) (5,421,303)
Total accumulated depreciation	(169	9,848,653)		(7,331,781)		4,645,276			(172,535,158)
Total capital assets being depreciated, net	68	3,844,803		(6,489,694)		(3,912)		38,752,338	101,103,535
Capital assets, net	\$ 133	3,248,478	\$	42,383,250	\$	(3,912)	\$		\$ 175,627,816

During 2020, the Facility disposed of capital assets at a net gain of \$142,336. Depreciation expense for the year ended December 31, 2020 was \$7,331,781.

Note 7 – Long-Term Debt

Revenue bonds outstanding at December 31, 2020 are as follows:

	Beginning	Additions	Reductions	Ending	Due in One Year	
Revenue Bonds						
2017A series	\$ 26,760,000	\$ -	\$ 975,000	\$ 25,785,000	\$	1,015,000
2017B series	2,685,000	-	420,000	2,265,000		430,000
2019A series	35,390,000	-	1,090,000	34,300,000		1,150,000
2017A premium	3,737,548	-	219,856	3,517,692		-
2019A premium	6,100,201	-	312,831	5,787,370		-
Notes from Direct Placements	-	10,000,000	-	10,000,000		-
Total	\$ 74,672,749	\$10,000,000	\$ 3,017,687	\$ 81,655,062	\$	2,595,000

The Facility refunded the 2005 sewer revenue bonds with the 2017B series revenue bonds. Kearns Improvement District is the only Member Entity that is obligated on this bond.

In 2017 and 2019, the Facility issued 2017A and 2019A series sewer revenue bonds to fund facility process upgrades. Both bonds were rated AA from Standard & Poor's and Finch. The bonds were both direct placement with a revenue pledge. In the event of default, payments may be accelerated. The bonds are for the new treatment process and for plant renewal. The new treatment process was designed and selected to reduced phosphorus levels to the new State mandated level. The revenue bonds outstanding and due as of December 31, 2020 from the various Member Entities are as follows:

Bond Series	Amount	
2017A series sewer revenue bonds		
Cottonwood Improvement District	\$ 8,380,	125 32.50%
Granger-Hunter Improvement District	10,610,	527 41.15%
Murray City	4,074,	030 15.80%
South Salt Lake	2,720,	318 10.55%
2017B series sewer revenue bonds		
Kearns Improvement District	2,265,	000 100.00%
2019A series sewer revenue bonds		
Cottonwood Improvement District	10,248,	840 29.88%
Granger-Hunter Improvement District	12,982,	550 37.85%
Kearns Improvement District	6,088,	250 17.75%
Murray City	4,980,	360 14.52%

The Facility, in June 2020, closed on a Division of Water Quality State Revolving Fund (SRF) direct placement note for \$65.1 million dollars. The funds are released throughout the construction period of the Nutrient Removal project. Ten million dollars were released for Facility contractor payments in 2020. The note is on par with the previous bonds the Facility has issued.

A default provision, in the note, states that the note's interest rate will be increased to 18 percent if any payment is missed. This rate would stay in effect until the default is cured. The SRF note outstanding and due as of December 31, 2020 from the various Member Entities are as follows:

Notes from Direct Placement		ount	Percentage		
2020 State Revolving Fund Note			_		
Cottonwood Improvement District	\$	1,900,000	19.00%		
Mt Olympus Improvement District		2,484,000	24.84%		
Granger-Hunter Improvement District		2,407,000	24.07%		
Kearns Improvement District		1,129,000	11.29%		
Murray City		924,000	9.24%		
Taylorville-Bennion Improvement District	-	1,156,000	11.56%		

Revenue bond and direct placement debt service requirements to maturity are as follows:

	Bo	Bonds			Notes from Di	rect Placement		
Year	Principal		Interest		Principal		Interest	
2021	\$ 2,595,000	\$	2,787,637	\$	-	\$	675,000	
2022	2,705,000		2,671,410		-		976,500	
2023	2,835,000		2,543,585		2,815,000		976,500	
2024	2,975,000		2,408,393		2,857,000		934,275	
2025	3,105,000		2,276,125		2,900,000		891,420	
2026-30	15,100,000		9,379,175		15,167,000		3,791,340	
2031-35	18,980,000		5,485,950		16,339,000		2,619,210	
2036-40	14,055,000		1,180,950		17,605,000		1,356,375	
2041-45	-		-		7,417,000		167,295	
Total	\$ 62,350,000	\$	28,733,225	\$	65,100,000	\$	12,387,915	

Note 8 – Ground Lease Agreement

During 1991, the Facility entered into an agreement to lease approximately forty acres of real property, which had been assigned to DD&B, LC, a Utah limited partnership, for the purpose of constructing and operating a golf practice facility. In 2008, the Facility entered into a management agreement with Central Valley Golf Shop, LLC to manage the golf course section of the 40 acres of real property while the driving range section remained under a revised lease agreement with DD&B, LC.

In 2012, the DD&B, LC lease was assigned to Scott & Roth Golf Management, LLC and the Facility terminated the management agreement with Central Valley Golf Shop, LLC. The Facility entered a consolidated lease with Scott & Roth Golf Management, LLC in 2012 for the forty acres of real property. The terms of the lease provide for a quarterly lease payment of 4% of gross revenue generated from golf course green fees, cart rental fees, and driving range ball fees. During the year ended December 31, 2020 the Facility received net lease payments of \$34,652 from Scott & Roth Golf Management, LLC.

Note 9 – Construction Commitments

The Facility has entered several contracts to upgrade and replace the facility and facility equipment. As of December 31, 2020, the Facility's significant commitments are found below:

Project	Amount		
BNR basins	\$	114,031,381	
Blower building		44,137,946	
3 water improvement		10,056,788	
Headworks improvement		6,302,383	
Digester cover replacement		3,346,862	
Maintenance building improvement		1,003,114	
Cogen engine replacement		400,200	
Total	\$	179,278,674	

Note 10 - Risk Management

The Facility is exposed to various risks of loss related to torts; theft of, damage to, and destruction of assets; errors and omissions; injuries to employees; and natural disasters for which the Facility purchases commercial insurance. During the year ended December 31, 2020 the Facility did not reduce insurance coverages from coverage levels in place as of January 1, 2020. No settlements have exceeded coverage levels in place during 2018, 2019, and 2020.

Note 11 – Subsequent Events

None

Single Audit Section

Central Valley Water Reclamation Facility Schedule of Expenditures of Federal Awards

For the Year Ended December 31, 2020

Federal Grantor/Pass-Through Grantor/ Program Title/Program or Cluster Title	Federal CFDA Number	Pass Through Entity Identifying Number	Thro	ssed ough to cipients	Total Federal Expenditures
Clean Water State Revolving Funds Cluster United States Environmental Protection Agency State of Utah - Division of Water Quality					
Capitalization Grants for Clean Water SRF	66.458	CS-4900116	\$	=	\$ 1,515,801
Capitalization Grants for Clean Water SRF	66.458	CS-4900117		-	3,484,199
Total United States Environmental Protection Agency				-	5,000,000
Total Clean Water State Revolving Funds Cluster			\$		\$ 5,000,000

Central Valley Water Reclamation Facility Notes to The Schedule of Expenditures of Federal Awards For the Year Ended December 31, 2020

Note 1 – Basis of Presentation

The accompanying schedule of expenditures of federal awards (the "Schedule") includes the federal award activity of Central Valley Water Reclamation Facility under programs of the federal government for the year ended December 31, 2020. The information in this Schedule is presented in accordance with the requirements of Title 2 U.S. Code of Federal Regulations Part 200, Uniform Administrative Requirements, Cost Principles, and Audit Requirements for Federal Awards (Uniform Guidance). Because the Schedule presents only a selected portion of the operations of Central Valley Water Reclamation Facility, it is not intended to and does not present the financial position, changes in net assets, or cash flows of Central Valley Water Reclamation Facility.

Note 2 – Summary of Significant Accounting Policies

Expenditures reported on the Schedule are reported on the full accrual basis of accounting. Such expenditures are recognized following the cost principles contained in the Uniform Guidance, wherein certain types of expenditures are not allowable or are limited as to reimbursement. Negative amounts shown on the Schedule represent adjustments or credits made in the normal course of business to amounts reported as expenditures in prior years.

Note 3 – Indirect Cost Rate

Central Valley Water Reclamation Facility has elected not to use the 10% de minimis indirect cost rate allowed under the Uniform Guidance.



INDEPENDENT AUDITOR'S REPORT ON INTERNAL CONTROL OVER FINANCIAL REPORTING AND ON COMPLIANCE AND OTHER MATTERS BASED ON AN AUDIT OF FINANCIAL STATEMENTS PERFORMED IN ACCORDANCE WITH GOVERNMENT AUDITING STANDARDS

Gary K. Keddington, CPA Phyl R. Warnock, CPA Marcus K. Arbuckle, CPA Steven M. Rowley, CPA

To the Board of Directors Central Valley Water Reclamation Facility Salt Lake City, Utah

We have audited, in accordance with the auditing standards generally accepted in the United States of America and the standards applicable to financial audits contained in *Government Auditing Standards* issued by the Comptroller General of the United States, the financial statements of Central Valley Water Reclamation Facility (the Facility), as of and for the year ended December 31, 2020, and the related notes to the financial statements, which collectively comprise the Facility's basic financial statements, and have issued our report thereon dated March 12, 2021.

Internal Control over Financial Reporting

In planning and performing our audit of the financial statements, we considered the Facility's internal control over financial reporting (internal control) to determine the audit procedures that are appropriate in the circumstances for the purpose of expressing our opinions on the financial statements, but not for the purpose of expressing an opinion on the effectiveness of the Facility's internal control. Accordingly, we do not express an opinion on the effectiveness of the Facility's internal control.

A *deficiency in internal control* exists when the design or operation of a control does not allow management or employees, in the normal course of performing their assigned functions, to prevent, or detect and correct, misstatements on a timely basis. A *material weakness* is a deficiency, or a combination of deficiencies, in internal control, such that there is a reasonable possibility that a material misstatement of the entity's financial statements will not be prevented, or detected and corrected on a timely basis. A *significant deficiency* is a deficiency, or a combination of deficiencies, in internal control that is less severe than a material weakness, yet important enough to merit attention by those charged with governance.

Our consideration of internal control was for the limited purpose described in the first paragraph of this section and was not designed to identify all deficiencies in internal control that might be material weaknesses or, significant deficiencies. Given these limitations, during our audit we did not identify any deficiencies in internal control that we consider to be material weaknesses. However, material weaknesses may exist that have not been identified.

Compliance and Other Matters

As part of obtaining reasonable assurance about whether the Facility's financial statements are free from material misstatement, we performed tests of its compliance with certain provisions of laws, regulations, contracts, and grant agreements, noncompliance with which could have a direct and material effect on the determination of financial statement amounts. However, providing an opinion on compliance with those provisions was not an objective of our audit, and accordingly, we do not express such an opinion. The results of our tests disclosed no instances of noncompliance or other matters that are required to be reported under *Government Auditing Standards*.

Purpose of this Report

The purpose of this report is solely to describe the scope of our testing of internal control and compliance and the results of that testing, and not to provide an opinion on the effectiveness of the entity's internal control or on compliance. This report is an integral part of an audit performed in accordance with *Government Auditing Standards* in considering the entity's internal control and compliance. Accordingly, this communication is not suitable for any other purpose.

Keddington & Christensen, LLC

Keddington & Christensen, LLC Salt Lake City, Utah March 12, 2021



CERTIFIED PUBLIC ACCOUNTANTS

Gary K. Keddington, CPA Phyl R. Warnock, CPA Marcus K. Arbuckle, CPA Steven M. Rowley, CPA

INDEPENDENT AUDITOR'S REPORT ON COMPLIANCE FOR EACH MAJOR PROGRAM AND ON INTERNAL CONTROL OVER COMPLIANCE REQUIRED BY THE UNIFORM GUIDANCE

To the Board of Directors Central Valley Water Reclamation Facility Salt Lake City Utah

Report on Compliance for Each Major Federal Program

We have audited Central Valley Water Reclamation Facility's (the Facility) compliance with the types of compliance requirements described in the *OMB Compliance Supplement* that could have a direct and material effect on the Facility's major federal programs for the year ended December 31, 2020. The Facility's major federal programs are identified in the summary of auditor's results section of the accompanying schedule of findings and questioned costs.

Management's Responsibility

Management is responsible for compliance with federal statutes, regulations, and the terms and conditions of its federal awards applicable to its federal programs.

Auditor's Responsibility

Our responsibility is to express an opinion on compliance for each of the Facility's major federal programs based on our audit of the types of compliance requirements referred to above. We conducted our audit of compliance in accordance with auditing standards generally accepted in the United States of America; the standards applicable to financial audits contained in *Government Auditing Standards*, issued by the Comptroller General of the United States; and the audit requirements of Title 2 U.S. *Code of Federal Regulations* Part 200, *Uniform Administrative Requirements, Cost Principles, and Audit Requirements for Federal Awards* (Uniform Guidance). Those standards and the Uniform Guidance require that we plan and perform the audit to obtain reasonable assurance about whether noncompliance with the types of compliance requirements referred to above that could have a direct and material effect on a major federal program occurred. An audit includes examining, on a test basis, evidence about the Facility's compliance with those requirements and performing such other procedures as we considered necessary in the circumstances.

We believe that our audit provides a reasonable basis for our opinion on compliance for each major federal program. However, our audit does not provide a legal determination of the Facility's compliance.

Opinion on Each Major Federal Program

In our opinion, Central Valley Water Reclamation Facility complied, in all material respects, with the types of compliance requirements referred to above that could have a direct and material effect on each of its major federal programs for the year ended December 31, 2020.

Report on Internal Control over Compliance

Management of the Facility is responsible for establishing and maintaining effective internal control over compliance with the types of compliance requirements referred to above. In planning and performing our audit of compliance, we considered the Facility's internal control over compliance with the types of requirements that could have a direct and material effect on each major federal program to determine the auditing procedures that are appropriate in the circumstances for the purpose of expressing an opinion on compliance for each major federal program and to test and report on internal control over compliance in accordance with the Uniform Guidance, but not for the purpose of expressing an opinion on the effectiveness of internal control over compliance. Accordingly, we do not express an opinion on the effectiveness of the Facility's internal control over compliance.

A deficiency in internal control over compliance exists when the design or operation of a control over compliance does not allow management or employees, in the normal course of performing their assigned functions, to prevent, or detect and correct, noncompliance with a type of compliance requirement of a federal program on a timely basis. A material weakness in internal control over compliance is a deficiency, or a combination of deficiencies, in internal control over compliance, such that there is a reasonable possibility that material noncompliance with a type of compliance requirement of a federal program will not be prevented, or detected and corrected, on a timely basis. A significant deficiency in internal control over compliance is a deficiency, or a combination of deficiencies, in internal control over compliance with a type of compliance requirement of a federal program that is less severe than a material weakness in internal control over compliance, yet important enough to merit attention by those charged with governance.

Our consideration of internal control over compliance was for the limited purpose described in the first paragraph of this section and was not designed to identify all deficiencies in internal control over compliance that might be material weaknesses or significant deficiencies. We did not identify any deficiencies in internal control over compliance that we consider to be material weaknesses. However, material weaknesses may exist that have not been identified.

The purpose of this report on internal control over compliance is solely to describe the scope of our testing of internal control over compliance and the results of that testing based on the requirements of the Uniform Guidance. Accordingly, this report is not suitable for any other purpose.

Keddington & Christensen, LLC

Keddington & Christensen, LLC Salt Lake City, Utah March 12, 2021

Central Valley Water Reclamation Facility

Schedule of Findings and Questioned Costs For the Year Ended December 31, 2020

Section I - Summary of Auditor's Results

inancial Statements	
1. Type of report the auditor issued on whether the financial statements audited were prepared in accordance with GAAP:	Unmodified
2. Internal control over financial reporting:	
a. Material weakness(es) identified?	No
b. Significant deficiency(ies) identified?	None reported
3. Noncompliance material to financial statements noted?	No
ederal Awards	
1. Internal control over financial reporting:	
a. Material weakness(es) identified?	No
b. Significant deficiency(ies) identified?	None reported
2. Type of auditor's report issued on compliance for major federal	Unmodified
3. Any audit findings disclosed that are required to be reported in accordance with 2 CFR 200.516(a)?	No
4. Identification of major federal program:	
CFDA Number	Name of Federal Program or Cluster
66.458	Capitalization Grants for Clean Water SRF
5. Dollar threshold used to distinguish between type A and type B programs:	\$750,000
	•
6. Auditee qualified as low-risk auditee?	No
ection II - Financial Statement Findings	
None	
Section III - Federal Award Findings and Questioned Costs	
None	

Central Valley Water Reclamation Facility Schedule of Findings and Questioned Costs For the Year Ended December 31, 2019

No matters were reported in the prior year.

State Compliance Section



INDEPENDENT AUDITOR'S REPORT ON COMPLIANCE AND REPORT ON INTERNAL CONTROL OVER COMPLIANCE AS REQUIRED BY THE STATE COMPLIANCE AUDIT GUIDE

Gary K. Keddington, CPA Phyl R. Warnock, CPA Marcus K. Arbuckle, CPA Steven M. Rowley, CPA

To the Board of Directors Central Valley Water Reclamation Facility Salt Lake City, Utah

Report on Compliance

We have audited Central Valley Water Reclamation Facility's (the Facility) compliance with the applicable state compliance requirements described in the *State Compliance Audit Guide*, issued by the Office of the State Auditor, that could have a direct and material effect on the Facility for the year ended December 31, 2020.

State compliance requirements were tested for the year ended December 31, 2020 in the following areas:

Budgetary Compliance
Fund Balance
Open and Public Meetings Act
Fraud Risk Assessment

Management's Responsibility

Management is responsible for compliance with the state requirements referred to above.

Auditor's Responsibility

Our responsibility is to express an opinion on the Facility's compliance based on our audit of the state compliance requirements referred to above. We conducted our audit of compliance in accordance with auditing standards generally accepted in the United States of America; the standards applicable to financial audits contained in *Government Auditing Standards* issued by the Comptroller General of the United States; and the *State Compliance Audit Guide*. Those standards and the *State Compliance Audit Guide* require that we plan and perform the audit to obtain reasonable assurance about whether noncompliance with the state compliance requirements referred to above that could have a direct and material effect on state compliance requirement occurred. An audit includes examining, on a test basis, evidence about the Facility's compliance with those requirements and performing such other procedures as we considered necessary in the circumstances.

We believe that our audit provides a reasonable basis for our opinion on compliance for each state compliance requirement referred to above. However, our audit does not provide a legal determination of the Facility's compliance with those requirements.

Opinion on Compliance

In our opinion, Central Valley Water Reclamation Facility complied, in all material respects, with the state compliance requirements referred to above for the year ended December 31, 2020.

Report on Internal Control Over Compliance

Management of the Facility is responsible for establishing and maintaining effective internal control over compliance with the state compliance requirements referred to above. In planning and performing our audit of compliance, we considered the Facility's internal control over compliance with the state compliance requirements referred to above to determine the audit procedures that are appropriate in the circumstances for the purpose of expressing an opinion on compliance with those state compliance requirements and to test and report on internal control over compliance in accordance with the *State Compliance Audit Guide*, but not for the purpose of expressing an opinion on the effectiveness of internal control over compliance. Accordingly, we do not express an opinion on the effectiveness of the Facility's internal control over compliance.

A deficiency in internal control over compliance exists when the design or operation of a control over compliance does not allow management or employees, in the normal course of performing their assigned functions, to prevent or detect and correct noncompliance with a state compliance requirement on a timely basis. A material weakness in internal control over compliance is a deficiency, or combination of deficiencies, in internal control over compliance, such that there is a reasonable possibility that material noncompliance with a state compliance requirement will not be prevented, or detected and corrected, on a timely basis. A significant deficiency in internal control over compliance is a deficiency, or a combination of deficiencies, in internal control over compliance with a state compliance requirement that is less severe than a material weakness in internal control over compliance, yet important enough to merit attention by those charged with governance.

Our consideration of internal control over compliance was for the limited purpose described in the first paragraph of this section and was not designed to identify all deficiencies in internal control over compliance that might be material weaknesses or significant deficiencies. We did not identify any deficiencies in internal control over compliance that we consider to be material weaknesses. However, material weaknesses may exist that have not been identified.

The purpose of this report on internal control over compliance is solely to describe the scope of our testing of internal control and compliance and the results of that testing based on the requirements of the *State Compliance Audit Guide*. Accordingly, this report is not suitable for any other purpose.

Keddington & Christensen, LLC

Keddington & Christensen, LLC Salt Lake City, Utah March 12, 2021